

# IEXT101-PH

# Long Reach Ethernet & PoE Extender



- Transmission and remote power feeding up to 800 meters
- PoE power budget up to 30W
- Railway EN50121-4, Heavy Industrial EN61000-6-2, EN61000-6-4, CE, and FCC certified
- 4KV surge protection for PoE, UTP
- Wide operating temperature range, -40~75°C, for use in harsh environments







Ver.2022 Apr

IEXT101-PH-R

CTC's Industrial Grade Ethernet & PoE Extender can extend data and IEEE802.3at PoE+ beyond the standard 100 meters limitation of standard Ethernet. The paired units work in a point-to-point topology over 2 or 4 pair unshielded twisted pair (UTP) cabling up to 800 meters.

The local unit is provided with 55-57VDC and feeds both power and data to the remote unit. The remote unit is then able to provide 10/100Base-TX Ethernet and up to 30 watts via 802.3af/at standard or may be provisioned for 'passive PoE' i.e., always on, for nonstandard PoE applications. These devices are ideal when there is no power available at the remote side or where providing power at the remote is difficult or expensive. These products are particularly designed for harsh environments, such as industrial networking, traffic surveillance, security automation applications, IP surveillance, city security, intelligent transportation systems (ITS) and are also suitable for many military or utility market applications where environmental conditions exceed commercial product specifications.

### **Features**

- Long distance data transmission and remote power feeding up to 800 meter on 2/4 pair UTP cable (see figure 1)
- Supports standard IEEE802.3af/at or passive PoE devices
- Eliminates the need for any power supply at the remote side
- Quick deployment and easy maintenance

# **Specifications**

Usudana Chandand JEEE 002.2

Hardware Standard	IEEE 802.3	10Base-T		
Interfaces	IEEE 802.3u	100Base-TX		
	IEEE 802.3af	PoE		
	IEEE 802.3at	PoE+		
Network Connector	IEXT101-PH-L (Local un	it)		
	2 pin Terminal Block for p			
	1 RJ45 for LAN 10/100Base-TX Ethernet port			
	1 RJ-45 for extension distance and delivery power			
	and communication data to remote unit			
	IEXT101-PH-R (Remote unit) 1 RJ45 for LAN 10/100Base-TX Ethernet and PoE PD.			
	1 RJ-45 for long distance receiving power and			
	communication data from local unit			
Dip Switch	IEXT101-PH-L (Local unit)			
	CW/1 Danier and line	Off: Enable		
	SW 1: Power over line	On: Disable		
	SW 2 : Link Fault Pass	Off: Disable		
	Through (LFPT)	On: Enable		
	SW 3: Line Speed	Off: Auto		
		On: 10M		
	IEXT101-PH-R (Remote	,		
	SW 1: PoE for PD	Off: Enable On: Disable		
	SW 2 : Link Fault Pass	Off: Disable		
	Through (LFPT)	On: Enable		
	SW 3: PoE PD mode	Off: Standard PoE On: Passive PoE		
LED	IEXT101-PH-L (Local un	it)		
	Power (Green)			
	Delivery Power Range <15W (Amber), >15W (Green)			
	LFPT (Amber) LAN Link active (Green)			
	Line Speed/Link active 10M(Amber), 100M(Green)			
	IEXT101-PH-R (Remote unit)			
	Power (Green)			
	PoE Power Range for PD <15W (Amber), >15W (Green)			
	LFPT (Amber)			
	LAN Link active (Green) Line Speed/Link active 10M(Amber), 100M(Green)			
Data rate				
DataTate	The line speed between IEXT101-PH-L and IEXT101-PH-R will be 10M or 100M that depend on extension length			
	or set by DIP SW.			
	The Lan speed of IEXT101-PH-R is same with line speed			
	(extension port).			
	( Please ref figure 1)			

Cable	2 or 4 pair UTP cable Cat.5e, Cat. 6 (See Table 1 for Transmitting rate and PoE power budget by difference length) ( Please ref figure 1)				
<b>Operating Temperature</b>	-40°C to 75°C				
Storage Temperature	-40°C to 85°C				
Humidity	10% - 95% (non-c	ondensing)			
Power Supply	55~57VDC Input power (2pin Removable Terminal Block)				
Power Consumption	IEXT101-PH-L < 3W (Without PoE) 34.5W (With PoE @ 30W)				
	IEXT101-PH-R	< 1.5W 32.5W	(Without PoE) (With PoE @ 30W)		
Housing	Rugged Metal, IP3	0 Protection			
Dimensions	102.5 x 52 x 25 n	nm (D x W x	H)		
Weight	175g				
Installation Mounting	Wall Mounting				
MTBF	1,561,636Hours 1,591,281Hours (MIL-HDBK-217)	(IEXT101-PI (IEXT101-PI			
Certification					
EMC	CE (EN55032, EN	155035)			
EMI					
(Electromagnetic Interference)	FCC Part 15 Subpart B Class A,CE				
Railway Traffic	EN50121-4				
Immunity for HeavyIndustrial Environment	EN61000-6-2				
Emission for HeavyIndustrial Environment	EN61000-6-4				
EMS (Electromagnetic Susceptibility) Protection Level	EN61000-4-2 (ESD) Level 3, Criteria B EN61000-4-3 (RS) Level 3, Criteria A EN61000-4-4 (Burst) Level 3, Criteria A EN61000-4-5 (Surge) Level 3, Criteria B EN61000-4-6 (CS) Level 3, Criteria A EN61000-4-8 (PFMF, Magnetic Field) Field Strength: 300A/m, Criteria A				
Safety	EN62368-1 (Pen	ding)			
4KV surge protection	Supported for Po	oE, UTP			
Shock	IEC 60068-2-27				
Freefall	IEC 60068-2-31				
Vibration	IEC 60068-2-6				



### Extension Distance vs speed /PoE power budget

Cat5e UTP cable


Calle of Ficable					
Extension Distance (Meter)	Link speed (Mbps)	Deliver PoE Power budget (maxium Watt)			
		4 Pair UTP	2 Pair UTP		
100	100	31.4	28		
200	100	29.6	22.4		
300	100	27.6	15.2		
400	100	24.7	12.2		
500	100	20.3	9.8		
600	100	17.2	7.9		
700	10	15	7.1		
800	10	13.2	6.1		

Cat6 UTP cable

Extension Distance (Meter)	Link speed (Mbps)	Deliver PoE Power budget (maxium Watt)			
	(Mbps)	4 Pair UTP	2 Pair UTP		
100	100	32.2	28.8		
200	100	30.5	25.5		
300	100	28.7	16.7		
400	100	27	14.7		
500	100	24.1	11.8		
600	100	20.5	9.9		
700	10	17.7	8.7		
800	10	16	7.5		

# **Application**

➤ Figure1 : PoE Extending Solution for IP Surveillance Systems

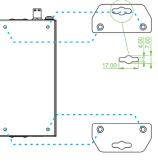


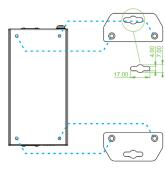
IEXT101-PH-R

# **Dimensions**

IEXT101-PH-L







Front View Side View Rear View Wall-Mount Kit View Front View Side View Rear View

0

Wall-Mount Kit View

# **Ordering Information**

9								
Ma dal Nama	Ethernet port (Local unit)		Ethernet port With PoE (Remote unit)		D	Certification		
Model Name	10/100 Base-TX	10/100M (Upto 800meter)	10/100Base-TX	Power Budget for PD	Power input	EN50121-4	EN61000-6-2 EN61000-6-4	CE/ FCC
IEXT101-PH-L	1	1			55~57VDC	V	V	V
IEXT101-PH-R		1	1	5W~30W	Powered from IEXT101-PH-L	V	V	V

# ■ Package List

### IEXT101-PH-L

- 1 local unit IEXT101-PH-L device
- 2 pin terminal block
  2 pcs wall mount bracket and screw

### IEXT101-PH-R

- 1 remote unit IEXT101-PH-R device
- · 2 pcs wall mount bracket and screw

Note: A complete link requires an IEXT101-PH-L (local) unit and an IEXT101-PH-R (remote) unit.

# **Optional Accessories**

## ■ Industrial Power Supply

Industrial Power, Input 90 ~ 264VAC / 127 ~ 370VDC, Output 48 VDC, 120W, -20 ~ +70°C

Note: Please adjust the NDR-120-48 output voltage to 55VDC for better performance.