TCF-90 Series

Port-powered RS-232 to fiber converters



Features and Benefits

- · Uses either external power or power over serial
- Extends RS-232 transmission up to 40 km with single-mode (TCF-90-S) or 5 km with multi-mode (TCF-90-M)
- · Reduces signal interference
- Protects against electrical interference and chemical corrosion
- · Compact size

Certifications







Introduction

The TCF-90 is a compact media converter that transmits RS-232 signals over optical fiber. Power is derived from either the serial port or an external power source. The TCF-90 extends RS-232 transmission up to 5 km with multi-mode fiber, or up to 40 km with single-mode fiber. A pair of TCF-90 converters can be used to connect two RS-232 devices with optical fiber in full-duplex mode. The optical fiber isolates the data signals from dangerous increases in ground potential, ground loops, and electrical EMI/RFI noise, and it enhances data security by eliminating the harmful effects of RF radiation and susceptibility to electromagnetic radiation.

Self-Powered RS-232 to Optical Fiber

Connecting RS-232 devices to the TCF-90 is easy. The ST-type optical-fiber connector is designed especially for data communication applications that transmit data either between or within buildings. The TCF-90 can be used for industrial applications and for applications that require secure data transfer.

The RS-232 port on the TCF-90 uses a DB9 female socket to connect directly to the host PC, with power drawn from the TxD, RTS, and DTR lines. Although the TCF-90 can obtain enough power from the three data/handshake lines, whether the signal is high or low, we strongly recommend setting either the RTS or DTR signal to ON.

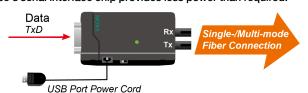
LED Port Power Indicator

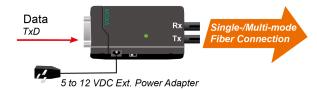
It's easy enough to use a multimeter to test if the serial device is supplying the TCF-90 with enough power through the serial connection, but the TCF-90 can do the testing for you. Connect the TCF-90 to the device's RS-232 port and set the SW4 switch to Test mode. If the port power LED indicator lights up, the TCF-90 is receiving enough power. If the LED does NOT light up, you will need to attach an external power source to the TCF-90.



Optional External Power Source

In most circumstances, the TCF-90 should be able to operate without using an external power source. However, an external USB power cord or DC power supply can be used in situations where the handshake lines are not available, both the RTS/DTR signals are set to OFF, or the attached device's serial interface chip provides less power than required.







Specifications

Serial Interface					
No. of Ports	2	2			
Serial Standards	RS-232	RS-232			
Flow Control	ADDC® (automa	ADDC® (automatic data direction control) for RS-485			
Connector	DB9 female	DB9 female			
Optical Fiber	Low-Sp	Low-Speed Fiber Module Multi-Mode Single-Mode			
	Fil. 0	Fiber Cable Requirements		0.050	
	Fiber Ca			G.652	
	Тур	Typical Distance		40 km	
		Typical (nm)	850	1310	
	Wavelength	TX Range (nm)	840 to 860	1290 to 1330	
		RX Range (nm)	800 to 900	1100 to 1650	
		TX Range (dBm)	0 to -5	0 to -5	
	Optical Power	RX Range (dBm)	0 to -20	0 to -25	
		Link Budget (dB)	15	20	
		Dispersion Penalty (dB)	1	1	
	9,600 bps and s	Note: When using a power meter to measure the fiber TX power, set the baudrate to 9,600 bps and send data (00,, 0h) to the serial converter's serial port.			
Baudrate	300 bps to 115.2	kbps			
Serial Signals					
RS-232	TxD, RxD, GND ¹	TxD, RxD, GND¹			
Power Parameters					
Input Current	5 to 12 VDC, 20 n	5 to 12 VDC, 20 mA (max.)			
Input Voltage	5 to 12 VDC	5 to 12 VDC			
No. of Power Inputs	1	1			
Overload Current Protection	Supported	Supported			
Source of Input Power	Power input jack	Power input jack			
Physical Characteristics					
Housing	Plastic	Plastic			
IP Rating	IP30	IP30			
Dimensions	42 x 80 x 22 mm	42 x 80 x 22 mm (1.65 x 3.15 x 0.87 in)			
Weight	150 g (0.33 lb)	150 g (0.33 lb)			
Installation	Desktop	Desktop			

^{1.} The DTR, DSR, DCD, CTS, and RTS pins are internally shorted.



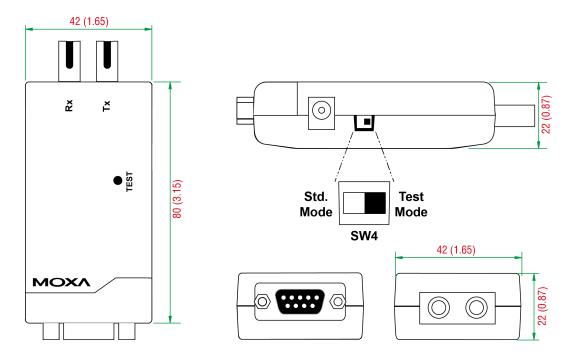
Environmental Limits

Environmental Limits	
Operating Temperature	0 to 60°C (32 to 140°F)
Storage Temperature (package included)	-20 to 75°C (-4 to 167°F)
Ambient Relative Humidity	5 to 95% (non-condensing)
Standards and Certifications	
EMC	EN 55032/35
EMI	CISPR 32, FCC Part 15B Class A
EMS	IEC 61000-4-2 ESD: Contact: 4 kV; Air: 8 kV IEC 61000-4-3 RS: 80 MHz to 1 GHz: 3 V/m IEC 61000-4-4 EFT: Power: 1 kV IEC 61000-4-5 Surge: Power: 2 kV IEC 61000-4-6 CS: 3 V IEC 61000-4-8 PFMF
Environmental Testing	IEC 60068-2-1 IEC 60068-2-14 IEC 60068-2-2 IEC 60068-2-3
Safety	EN 60950-1, IEC 60950-1
Vibration	IEC 60068-2-6
MTBF	
Time	2,272,562 hrs
Standards	Telcordia (Bellcore), GB
Warranty	
Warranty Period	5 years
Details	See www.moxa.com/warranty
Package Contents	
Device	1 x TCF-90 Series converter
Cable	1 x USB power cord, 50 cm
Documentation	1 x quick installation guide 1 x warranty card



Dimensions

Unit: mm (inch)



Ordering Information

Model Name	Fiber Module Type
TCF-90-M-ST	Multi-mode ST
TCF-90-S-ST	Single-mode ST

Accessories (sold separately)

Cables

001 50140 00

PWR-12050-USJP-S2

CBL-F9M9-20	DB9 female to DB9 male serial cable, 20 cm
CBL-F9M9-150	DB9 female to DB9 male serial cable, 1.5 m
Power Adapters	
PWR-12050-EU-S2	Unlocking barrel plug, 12 VDC, 0.5 A, 100 to 240 VAC, EU plug, 0 to 40°C operating temperature
PWR-12050-CN-S2	Unlocking barrel plug, 12 VDC, 0.5 A, 100 to 240 VAC, CN plug, 0 to 40°C operating temperature
PWR-12050-UK-S2	Unlocking barrel plug, 12 VDC, 0.5 A, 100 to 240 VAC, UK plug, 0 to 40°C operating temperature
PWR-12050-AU-S2	Unlocking barrel plug, 12 VDC, 0.5 A, 100 to 240 VAC, AU plug, 0 to 40°C operating temperature

Unlocking barrel plug, 12 VDC, 0.5 A, 100 to 240 VAC, US/JP plug, 0 to 40°C operating temperature

© Moxa Inc. All rights reserved. Updated Jan 12, 2022.

This document and any portion thereof may not be reproduced or used in any manner whatsoever without the express written permission of Moxa Inc. Product specifications subject to change without notice. Visit our website for the most up-to-date product information.